# **KOMBIC 100 SURFACE**



K11SF2523RF840NBB

- KOMBIC 100 SF 2500 IP23 NW RF FL BK/BK

Description:

Finish: Matte black RAL 9011

Weight: 680 g

Installation: Surface

# **TECHNICAL SPECIFICATIONS:**

Light output: 2.185 lm °K: 4000 Plum: 21,6W CRI: 80 Efficacy: 115,9 lm/w R9: 80 UGR: <19 MacAdam: 3

Type: COB Power Supply: 220-240V 50/60Hz

LED Lifetime: 50.000 L70 B10 (Ta=25°C) Gear: Electronic

Power: 19W

Light output tolerance +/- 10%

EPD

# **KOMBIC 100 SURFACE**

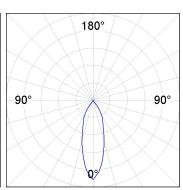


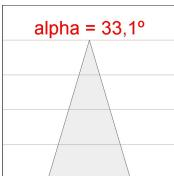
K11SF2523RF840NBB

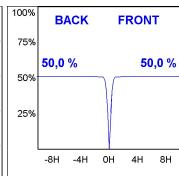
KOMBIC 100 SF 2500 IP23 NW RF FL BK/BK

### **PHOTOMETRIC DATA:**

K11SF2523RF840NBB  $\eta$  = 100% Imax = 2279 cd/klm UTE: CIE: 100 100 100 100 100







# **KOMBIC 100 SURFACE**



ACCESORIES:

Suspension



Product code:

K11SUADLATBK

Description: Product code:

KOMBIC 100 SF ADAPT. LATERAL CABLE BK

**Product code:**K11SUADLATWH

Description:

KOMBIC 100 SF ADAPT. LATERAL CABLE WH