KOMBIC 100 SURFACE



K11SF2523RF840DMB

- KOMBIC 100 SF 2500 IP23 NW RF FL DA M/B

Description:

Finish: metalized polycarbonate mate

Weight: 712 g

Installation: Surface

TECHNICAL SPECIFICATIONS:

Light output: 2.318 lm °K: 4000 Plum: 20W CRI: 80 Efficacy: 109,2 lm/w R9: 80 UGR: <19 3 MacAdam:

 Type:
 COB
 Power Supply:
 220-240V 50/60Hz

 LED Lifetime:
 50.000 L70 B10 (Ta=25°C)
 Gear:
 Adjustable DALI

Power: 19W

Light output tolerance +/- 10%

EPD

Tel. +34937366800 Web www.lamp.es

KOMBIC 100 SURFACE

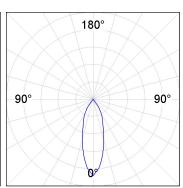


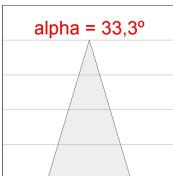
K11SF2523RF840DMB

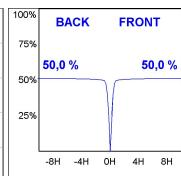
KOMBIC 100 SF 2500 IP23 NW RF FL DA M/B

PHOTOMETRIC DATA:

 $K11SF2523RF840DMB \\ \eta = 100\% \\ Imax = 2200 \ cd/klm \\ UTE: \\ CIE: 98 99 100 100 100 \\$







Product datasheet

KOMBIC 100 SURFACE



ACCESORIES:

Suspension



Product code: Description:

K11SUADLATBK KOMBIC 100 SF ADAPT. LATERAL CABLE BK