## **KOMBIC 100 SURFACE**



### K11SF2040WFWB4NWW

- KOMBIC 100 SF 1800 IP43 WBN WFL WH/WH

### Description:

Environmental Product Declaration - EPD®available, according to UNE-EN ISO 9001:2015 and UNE-EN ISO 14001:2015.

Finish: Matte white RAL 9010



## **TECHNICAL SPECIFICATIONS:**

**R9**: 83

IP 43

EPD

# **CUSTOM MADE OPTIONS:**

















## **KOMBIC 100 SURFACE**



K11SF2040WFWB4NWW

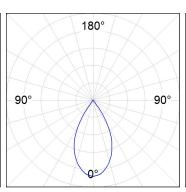
## KOMBIC 100 SF 1800 IP43 WBN WFL WH/WH

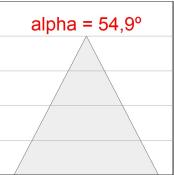
### **PHOTOMETRIC DATA:**

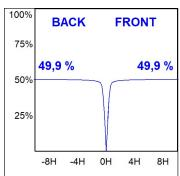
K11SF2040WFWB4NWW  $\eta$  = 100% Imax = 1311 cd/klm UTE: 1,00A

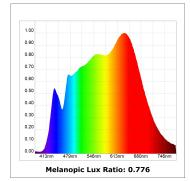
CIE: 95 98 99 100 100

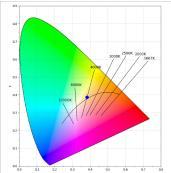


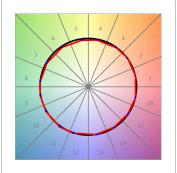


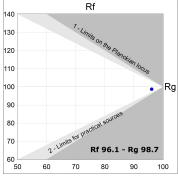












## **KOMBIC 100 SURFACE**



ACCESORIES:

Suspension



Product code:

K11SUADLATBK

Description:

KOMBIC 100 SF ADAPT. LATERAL CABLE BK



Product code:

K11SUADLATWH

Description:

KOMBIC 100 SF ADAPT. LATERAL CABLE WH