KOMBIC 100 SURFACE



K11SF2040WFWB4DW\	Ν
-------------------	---

Description:		
Finish: Matte white RAL 9010		
TECHNICAL SPECIFICATIONS:		
	R9:	83
IP 43		
40		
EPD		

















KOMBIC 100 SURFACE



K11SF2040WFWB4DWW

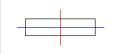
KOMBIC 100 SF 1800 IP43 WBN WFL DA WH/WH

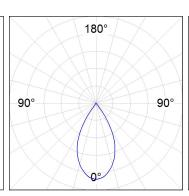
PHOTOMETRIC DATA:

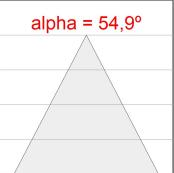
$$\label{eq:eta-problem} \begin{split} &\text{K11SF2040WFWB4DWW} \\ &\eta = 100\% \\ &\text{Imax} = 1311 \text{ cd/kIm} \end{split}$$

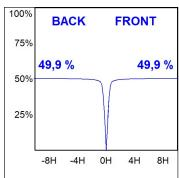
UTE: 1,00A

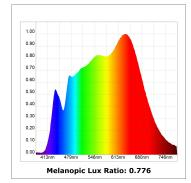
CIE: 95 98 99 100 100

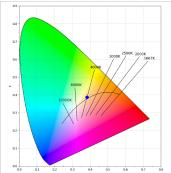


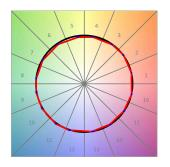


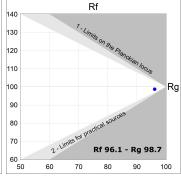












KOMBIC 100 SURFACE



ACCESORIES:

Suspension



Product code:

K11SUADLATBK

Description:

KOMBIC 100 SF ADAPT. LATERAL CABLE BK



Product code:

K11SUADLATWH

Description:

KOMBIC 100 SF ADAPT. LATERAL CABLE WH