KOMBIC 100 SURFACE



K11SF2040WFWB3DMW

FWB3DMW	- KOMBIC 100 SF 1800 IP43 WBW WFL DA MA/WH
	Description:
	Finish: metalized polycarbonate mate
	TECHNICAL SPECIFICATIONS:
	R9 : 81
	IP 43
	EPD
	CUSTOM MADE OPTIONS:
	1-10V RAW PUSH TRIAC

KOMBIC 100 SURFACE



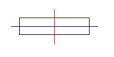
K11SF2040WFWB3DMW

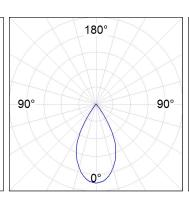
KOMBIC 100 SF 1800 IP43 WBW WFL DA MA/WH


PHOTOMETRIC DATA:

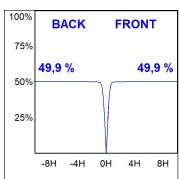
K11SF2040WFWB3DMW η = 100% Imax = 1355 cd/klm UTE:

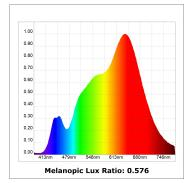
CIE: 98 100 100 100 100

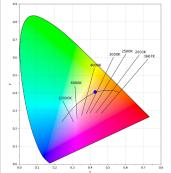


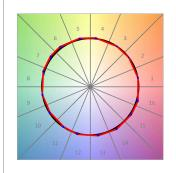


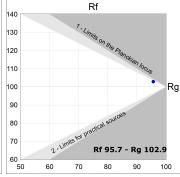












KOMBIC 100 SURFACE



ACCESORIES:

Suspension



Product code:

K11SUADLATBK

Description:

KOMBIC 100 SF ADAPT. LATERAL CABLE BK



Product code:

K11SUADLATWH

Description:

KOMBIC 100 SF ADAPT. LATERAL CABLE WH