# **KOMBIC 100 SURFACE**



K11SF2040WF940DMB

-	<b>KOMBIC</b>	100 SF	2000 IP43	9NW WFL	DA MA/BK
---	---------------	--------	-----------	---------	----------

Description:

Finish: metalized polycarbonate mate

# **TECHNICAL SPECIFICATIONS:**

 Light output:
 1.504 lm
 °K:
 4000

 Plum:
 14W
 CRI:
 90

 Efficacy:
 107,4 lm/w
 R9:
 59

**UGR:** <19 **Type:** COB

**LED Lifetime:** >100.000h L90 B10 (Ta=25°C)

Power: 12,2W

Light output tolerance +/- 10%

IP 43

EPD

# **CUSTOM MADE OPTIONS:**























# **KOMBIC 100 SURFACE**



K11SF2040WF940DMB

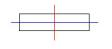
# KOMBIC 100 SF 2000 IP43 9NW WFL DA MA/BK

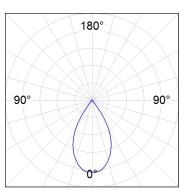
#### **PHOTOMETRIC DATA:**


K11SF2040WF940DMB  $\eta$  = 100% Imax = 1239 cd/klm

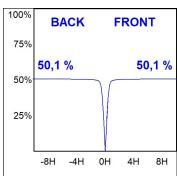
UTE: 1,00A

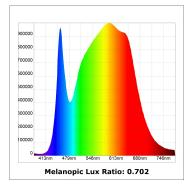
CIE: 96 99 100 100 100

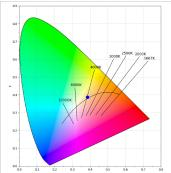


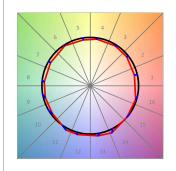


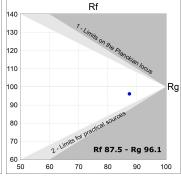












# **KOMBIC 100 SURFACE**



ACCESORIES:

Suspension



Product code:

Description: K11SUADLATBK

KOMBIC 100 SF ADAPT. LATERAL CABLE BK



Product code:

K11SUADLATWH

Description:

KOMBIC 100 SF ADAPT. LATERAL CABLE WH