KOMBIC 100 SURFACE

K11SF2040WF930NBB



KOMBIC 100 SF 2000 IP43 9WW WFL BK/BK

Description:

Suspended or ceiling mounting downlight model KOMBIC 100 SF 2000 IP43 9WW WFL BK/BK. LAMP brand. Body made of black aluminum extrusion with black polycarbonate reflector. Injected aluminum heat sink. Model for COB LED, with Warm White temperature and control gear included. With Wide Flood optics to achieve a controlled light distribution and low glare level, less than UGR 17. IP43 protection rating. Insulation class I Environmental Product Declaration - EPD®available, according to UNE-EN ISO 9001:2015 and UNE-EN ISO 14001:2015.

Finish: Matte black RAL 9011

Weight: 712 g



Installation: Surface

TECHNICAL SPECIFICATIONS:

Light output: 1.410 lm °K: 3000 Plum: 14W CRI: 90 Efficacy: 100,7 lm/w R9: 66 UGR: <19 MacAdam: 3

Type: СОВ Power Supply: 220-240V 50/60Hz

LED Lifetime: >100.000h L90 B10 (Ta=25°C) Gear: Electronic

12,2W Power:

Light output tolerance +/- 10%

CRI LED CLASE >90 43

























CUSTOM MADE OPTIONS:









Data according to regulations 2019/2020/EU and 2019/2015/EU















KOMBIC 100 SURFACE

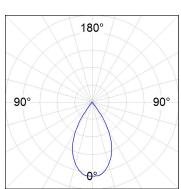



K11SF2040WF930NBB

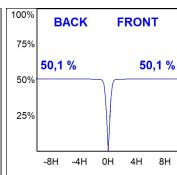
KOMBIC 100 SF 2000 IP43 9WW WFL BK/BK

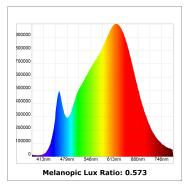
PHOTOMETRIC DATA:

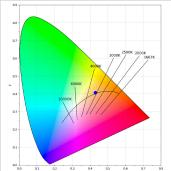
K11SF2040WF930NBB η = 100% lmax = 1274 cd/klm UTE: CIE: 98 100 100 100 100

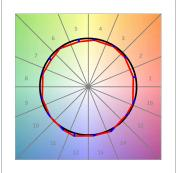


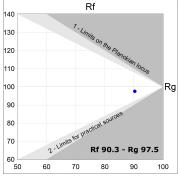












KOMBIC 100 SURFACE



ACCESORIES:

Suspension



Product code:

Description: K11SUADLATBK

KOMBIC 100 SF ADAPT. LATERAL CABLE BK



Product code:

K11SUADLATWH

Description:

KOMBIC 100 SF ADAPT. LATERAL CABLE WH