KOMBIC 100 SURFACE



K11SF2040WF930DWB

- KOMBIC 100 SF 2000 IP43 9WW WFL DA WH/BK

Description:

Finish: Matte white RAL 9010

TECHNICAL SPECIFICATIONS:

 Light output:
 1.470 lm
 ⁰K :
 3000

 Plum:
 14W
 CRI :
 90

 Efficacy:
 105 lm/w
 R9 :
 66

UGR: <19 **Type:** COB

LED Lifetime: >100.000h L90 B10 (Ta=25°C)

Power: 12,2W

Light output tolerance +/- 10%

IP 43

EPD

CUSTOM MADE OPTIONS:









Data according to regulations 2019/2020/EU and 2019/2015/EU















KOMBIC 100 SURFACE



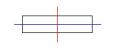
K11SF2040WF930DWB

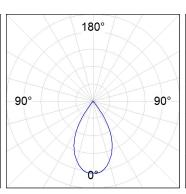
KOMBIC 100 SF 2000 IP43 9WW WFL DA WH/BK

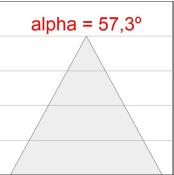
PHOTOMETRIC DATA:

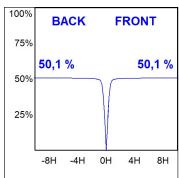
$$\label{eq:continuity} \begin{split} &\text{K11SF2040WF930DWB} \\ &\eta = 100\% \\ &\text{Imax} = 1239 \text{ cd/klm} \\ &\text{UTE: } 1,00\text{A} \end{split}$$

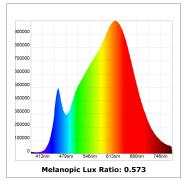
CIE: 96 99 100 100 100

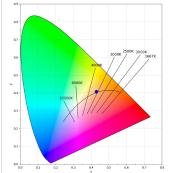


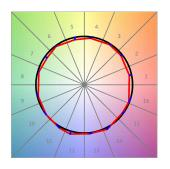


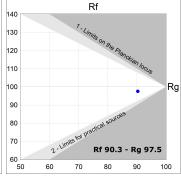












Data according to regulations 2019/2020/EU and 2019/2015/EU

KOMBIC 100 SURFACE



ACCESORIES:

Suspension



Product code:

Description: K11SUADLATBK

KOMBIC 100 SF ADAPT. LATERAL CABLE BK



Product code:

K11SUADLATWH

Description:

KOMBIC 100 SF ADAPT. LATERAL CABLE WH