### **KOMBIC 100 SURFACE**



K11SF2040WF930DMB

- KOMBIC 100 SF 2000 IP43 9WW WFL DA MA/BK

Description:

Finish: metalized polycarbonate mate

### **TECHNICAL SPECIFICATIONS:**

 Light output:
 1.456 lm
 oK:
 3000

 Plum:
 14W
 CRI:
 90

 Efficacy:
 104 lm/w
 R9:
 66

**UGR:** <19 **Type:** COB

**LED Lifetime:** >100.000h L90 B10 (Ta=25°C)

**Power:** 12,2W

Light output tolerance +/- 10%

IP 43

EPD

# **CUSTOM MADE OPTIONS:**





















### **KOMBIC 100 SURFACE**



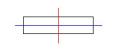
K11SF2040WF930DMB

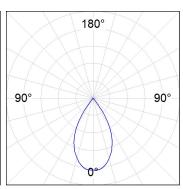
## KOMBIC 100 SF 2000 IP43 9WW WFL DA MA/BK

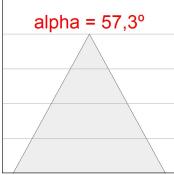
#### **PHOTOMETRIC DATA:**

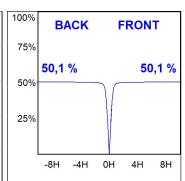
$$\label{eq:continuity} \begin{split} &\text{K11SF2040WF930DMB}\\ &\eta = 100\%\\ &\text{Imax} = 1239 \text{ cd/klm}\\ &\text{UTE: } 1,00\text{A} \end{split}$$

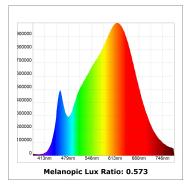
CIE: 96 99 100 100 100

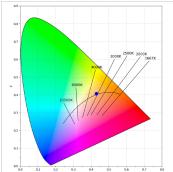


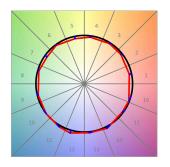


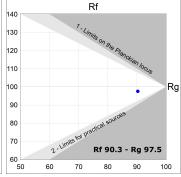












Data according to regulations 2019/2020/EU and 2019/2015/EU

### **KOMBIC 100 SURFACE**



ACCESORIES:

Suspension



Product code:

Description: K11SUADLATBK

KOMBIC 100 SF ADAPT. LATERAL CABLE BK



Product code:

K11SUADLATWH

Description:

KOMBIC 100 SF ADAPT. LATERAL CABLE WH