### **KOMBIC 100 SURFACE**



K11SF2040WF927NMB

KOMBIC 100 SF 2000 IP43 9VWW WFL MA/BK

Description:

Finish: metalized polycarbonate mate



### **TECHNICAL SPECIFICATIONS:**

Light output: 1.384 lm °K: 2700 Plum: 14W CRI: 90 Efficacy: 98,9 lm/w R9: 57

UGR: <19 Type: COB

LED Lifetime: >100.000h L90 B10 (Ta=25°C)

Power: 12,2W

Light output tolerance +/- 10%

ΙP 43

**EPD** 

# **CUSTOM MADE OPTIONS:**









Data according to regulations 2019/2020/EU and 2019/2015/EU















### **KOMBIC 100 SURFACE**



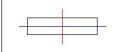
K11SF2040WF927NMB

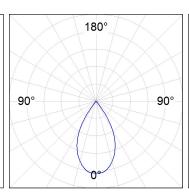
## KOMBIC 100 SF 2000 IP43 9VWW WFL MA/BK

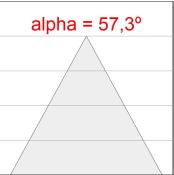
#### **PHOTOMETRIC DATA:**

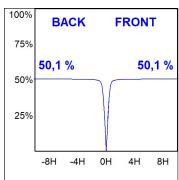
$$\label{eq:continuity} \begin{split} &\text{K11SF2040WF927NMB}\\ &\eta = 100\%\\ &\text{Imax} = 1239 \text{ cd/klm}\\ &\text{UTE: } 1,00\text{A} \end{split}$$

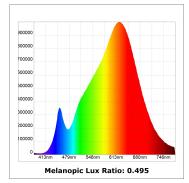
CIE: 96 99 100 100 100

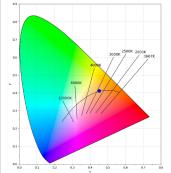


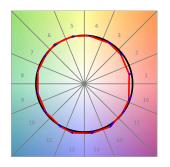


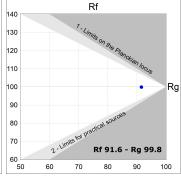












### **KOMBIC 100 SURFACE**



ACCESORIES:

Suspension



Product code:

Description: K11SUADLATBK

KOMBIC 100 SF ADAPT. LATERAL CABLE BK



Product code:

K11SUADLATWH

Description:

KOMBIC 100 SF ADAPT. LATERAL CABLE WH