### **KOMBIC 100 SURFACE**



### K11SF2040WF927NBW

KOMBIC 100 SF 2000 IP43 9VWW WFL BK/WH

Description:

Matte black RAL 9011 Finish:



### **TECHNICAL SPECIFICATIONS:**

Light output: 1.341 lm °K: 2700 Plum: 14W CRI: 90 Efficacy: 95,8 lm/w R9: 57

UGR: <19 Type: COB

LED Lifetime: >100.000h L90 B10 (Ta=25°C)

Power: 12,2W

Light output tolerance +/- 10%

ΙP 43

**EPD** 

# **CUSTOM MADE OPTIONS:**























### **KOMBIC 100 SURFACE**

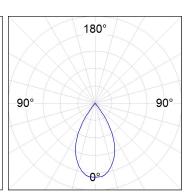



K11SF2040WF927NBW

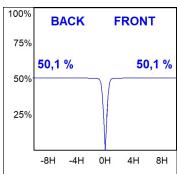
## **KOMBIC 100 SF 2000 IP43 9VWW WFL BK/WH**

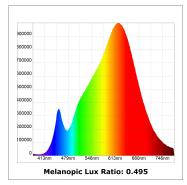
#### **PHOTOMETRIC DATA:**

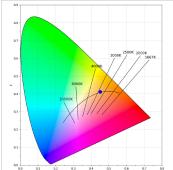
K11SF2040WF927NBW  $\eta$  = 100% lmax = 1274 cd/klmUTE: CIE: 98 100 100 100 100

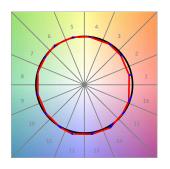


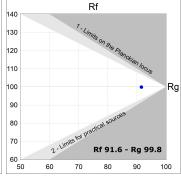












Data according to regulations 2019/2020/EU and 2019/2015/EU

### **KOMBIC 100 SURFACE**



ACCESORIES:

Suspension



Product code:

Description: K11SUADLATBK

KOMBIC 100 SF ADAPT. LATERAL CABLE BK



Product code:

K11SUADLATWH

Description:

KOMBIC 100 SF ADAPT. LATERAL CABLE WH