KOMBIC 100 SURFACE



K11SF2040WF927DBW

- KOMBIC 100 SF 2000 IP43 9VWW WFL DA B/W

Description:

Finish: Matte black RAL 9011

TECHNICAL SPECIFICATIONS:

 Light output:
 1.341 lm
 oK:
 2700

 Plum:
 14W
 CRI:
 90

 Efficacy:
 95,8 lm/w
 R9:
 57

UGR: <19 **Type:** COB

LED Lifetime: >100.000h L90 B10 (Ta=25°C)

Power: 12,2W

Light output tolerance +/- 10%

IP 43

EPD

CUSTOM MADE OPTIONS:























KOMBIC 100 SURFACE

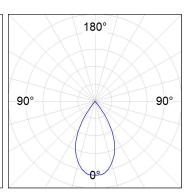



K11SF2040WF927DBW

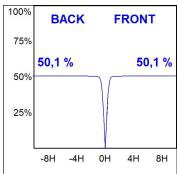
KOMBIC 100 SF 2000 IP43 9VWW WFL DA B/W

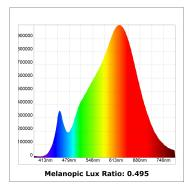
PHOTOMETRIC DATA:

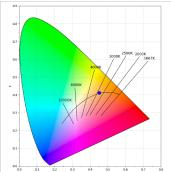
K11SF2040WF927DBW η = 100% lmax = 1274 cd/klmUTE: CIE: 98 100 100 100 100

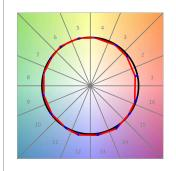


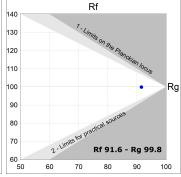












KOMBIC 100 SURFACE



ACCESORIES:

Suspension



Product code:

Description: K11SUADLATBK

KOMBIC 100 SF ADAPT. LATERAL CABLE BK



Product code:

K11SUADLATWH

Description:

KOMBIC 100 SF ADAPT. LATERAL CABLE WH