### **KOMBIC 100 SURFACE**



K11SF2040OPWB3NMW

- KOMBIC 100 SF 1800 IP43 WBW OP MA/WH

Description:

Finish: metalized polycarbonate mate



### **TECHNICAL SPECIFICATIONS:**

**R9:** 81





# **CUSTOM MADE OPTIONS:**















### **KOMBIC 100 SURFACE**



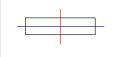
K11SF2040OPWB3NMW

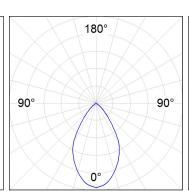
## **KOMBIC 100 SF 1800 IP43 WBW OP MA/WH**

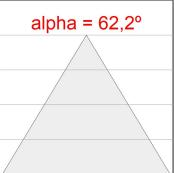
#### **PHOTOMETRIC DATA:**

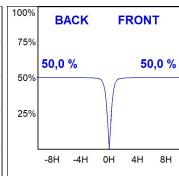
K11SF2040OPWB3NMW  $\eta$  = 100% Imax = 969 cd/klm UTE: 1,00A

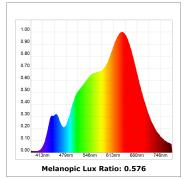
CIE: 85 99 100 100 100

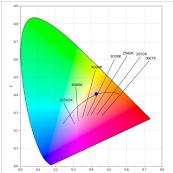


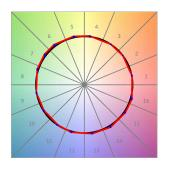


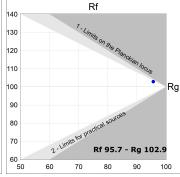












### **KOMBIC 100 SURFACE**



ACCESORIES:

Suspension



Product code:

K11SUADLATBK

Description: Product code:

KOMBIC 100 SF ADAPT. LATERAL CABLE BK

**Product code:**K11SUADLATWH

Description:

KOMBIC 100 SF ADAPT. LATERAL CABLE WH