# **KOMBIC 100 SURFACE**



K11SF2023RW940NBB

KOMBIC 100 SF 2000 IP23 9NW RF WFL BK/BK



Description:

Matte black RAL 9011 Finish:

Weight: 502 g

Installation: Surface

# **TECHNICAL SPECIFICATIONS:**

Light output: 1.744 lm °K: 4000 Plum: 21,6W CRI: 90 Efficacy: 80,7 lm/w R9: 65 Type: СОВ MacAdam: 3

LED Lifetime: 50.000 L70 B10 (Ta=25°C) Power Supply: 220-240V 50/60Hz

Power: 13W Gear: Electronic

Light output tolerance +/- 10%

**EPD** 

# **KOMBIC 100 SURFACE**



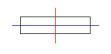
K11SF2023RW940NBB

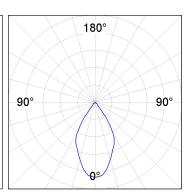
# KOMBIC 100 SF 2000 IP23 9NW RF WFL BK/BK


### **PHOTOMETRIC DATA:**

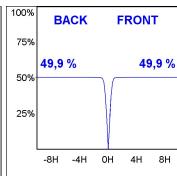
K11SF2023RW940NBB  $\eta = 100\%$ Imax = 1293 cd/klm UTE:

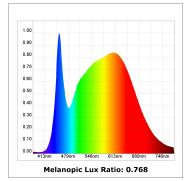
CIE: 99 100 100 100 100

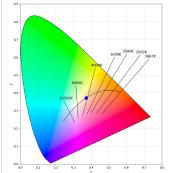


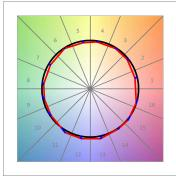


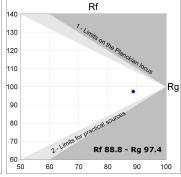












# **KOMBIC 100 SURFACE**



ACCESORIES:

Suspension



Product code:

K11SUADLATBK

Description: Product code:

KOMBIC 100 SF ADAPT. LATERAL CABLE BK

**Product code:**K11SUADLATWH

Description:

KOMBIC 100 SF ADAPT. LATERAL CABLE WH