KOMBIC 100 SURFACE



K11SF2023RW830DBB

- KOMBIC 100 SF 2000 IP23 WW RF WFL DA B/B



Description:

Finish: Matte black RAL 9011

Weight: 712 g

Installation: Surface

TECHNICAL SPECIFICATIONS:

 Light output:
 1.421 lm
 ⁰K :
 3000

 Plum:
 13,9W
 CRI :
 80

 Efficacy:
 102,2 lm/w
 MacAdam:
 3

 UGR:
 <19</td>
 Power Supply:
 220-240V 50/60Hz

 Type:
 COB
 Gear:
 Adjustable DALI

LED Lifetime: 50.000 L80 B10 (Ta=25°C)

Power: 13W

Light output tolerance +/- 10%



KOMBIC 100 SURFACE

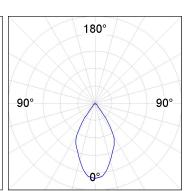


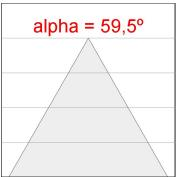
K11SF2023RW830DBB

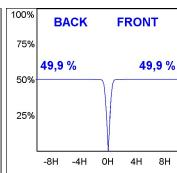
KOMBIC 100 SF 2000 IP23 WW RF WFL DA B/B

PHOTOMETRIC DATA:

$$\label{eq:continuous} \begin{split} &\text{K11SF2023RW830DBB} \\ &\eta = 100\% \\ &\text{Imax} = 1293 \text{ cd/klm} \\ &\text{UTE:} \\ &\text{CIE:} \ 99 \ 100 \ 100 \ 100 \ 100 \end{split}$$







KOMBIC 100 SURFACE



ACCESORIES:

Suspension



Product code:

K11SUADLATBK

Description: Product code:

KOMBIC 100 SF ADAPT. LATERAL CABLE BK

Product code:K11SUADLATWH

Description:

KOMBIC 100 SF ADAPT. LATERAL CABLE WH