# **KOMBIC 100 SURFACE**



K11SF2023RF930NBW

KOMBIC 100 SF 2000 IP23 9WW RF FL BK/WH

**Description:** 

Finish: Matte black RAL 9011

Weight: 502 g

Installation: Surface

# **TECHNICAL SPECIFICATIONS:**

Light output: 1.785 lm °K: 3000 Plum: 21,6W CRI: 90 Efficacy: 94,6 lm/w MacAdam: 3

UGR: <19 Power Supply: 220-240V 50/60Hz Type: СОВ

Gear:

Electronic

LED Lifetime: 50.000 L70 B10 (Ta=25°C)

Power: 13W

Light output tolerance +/- 10%

**EPD** 

# **KOMBIC 100 SURFACE**



K11SF2023RF930NBW

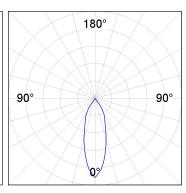
# **KOMBIC 100 SF 2000 IP23 9WW RF FL BK/WH**


## **PHOTOMETRIC DATA:**

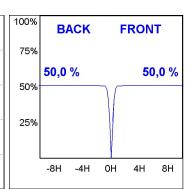
K11SF2023RF930NBW  $\eta = 100\%$ Imax = 2279 cd/klm UTE:

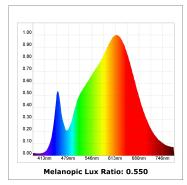
CIE: 100 100 100 100 100

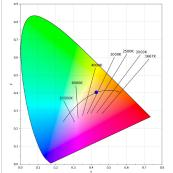


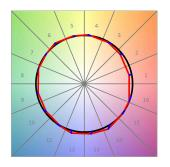


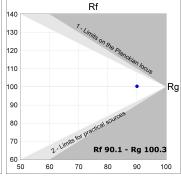












# **KOMBIC 100 SURFACE**



ACCESORIES:

Suspension



Product code:

K11SUADLATBK

Description: Product code:

KOMBIC 100 SF ADAPT. LATERAL CABLE BK

**Product code:**K11SUADLATWH

Description:

KOMBIC 100 SF ADAPT. LATERAL CABLE WH