KOMBIC 100 SURFACE



K11SF2023RF830NMW

- KOMBIC 100 SF 2000 IP23 WW RF FL MA/WH

Description:

Finish: metalized polycarbonate mate

Weight: 502 g

Installation: Surface

TECHNICAL SPECIFICATIONS:

Light output: 1.612 lm °K: 3000 Plum: 14,1W CRI: 80 Efficacy: 114,3 lm/w R9: 80 UGR: <19 MacAdam: 3

Type: COB Power Supply: 220-240V 50/60Hz

LED Lifetime: 50.000 L80 B10 (Ta=25°C) Gear: Electronic

Power: 13W

Light output tolerance +/- 10%

EPD

KOMBIC 100 SURFACE

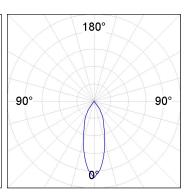



K11SF2023RF830NMW

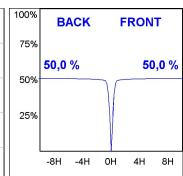
KOMBIC 100 SF 2000 IP23 WW RF FL MA/WH

PHOTOMETRIC DATA:

$$\label{eq:eta} \begin{split} &\text{K11SF2023RF830NMW} \\ &\eta = 100\% \\ &\text{Imax} = 2200 \text{ cd/kIm} \\ &\text{UTE:} \\ &\text{CIE: 98 99 100 100 100} \end{split}$$







KOMBIC 100 SURFACE



ACCESORIES:

Suspension



Product code:

K11SUADLATBK

Description: Product code:

KOMBIC 100 SF ADAPT. LATERAL CABLE BK

Product code:K11SUADLATWH

Description:

KOMBIC 100 SF ADAPT. LATERAL CABLE WH