# **KOMBIC 100 SURFACE**



K11SF2023RF830DWB

KOMBIC 100 SF 2000 IP23 WW RF FL DA W/B

Description:

Finish: Matte white RAL 9010

Weight: 712 g

Installation: Surface

# **TECHNICAL SPECIFICATIONS:**

Light output: 1.612 lm °K: 3000 Plum: 13,9W CRI: 80 Efficacy: 115,9 lm/w R9: 80 UGR: <19 3 MacAdam:

Type: СОВ 220-240V 50/60Hz Power Supply: LED Lifetime: 50.000 L80 B10 (Ta=25°C) Gear: Adjustable DALI

Power: 13W

Light output tolerance +/- 10%

**EPD** 

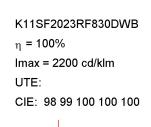
# **KOMBIC 100 SURFACE**

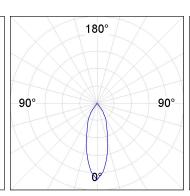



K11SF2023RF830DWB

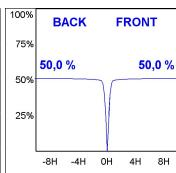
KOMBIC 100 SF 2000 IP23 WW RF FL DA W/B

### **PHOTOMETRIC DATA:**









# **KOMBIC 100 SURFACE**



ACCESORIES:

Suspension



Product code:

K11SUADLATBK

Description: Product code:

KOMBIC 100 SF ADAPT. LATERAL CABLE BK

**Product code:**K11SUADLATWH

Description:

KOMBIC 100 SF ADAPT. LATERAL CABLE WH