KOMBIC 100 SURFACE



| V440 | F1540 | A/EIA | ID AN | IDI |
|-------|--------|---------|--------|-----|
| VII O | F 1340 | VV F V\ | / D413 | |

| BB | - KOMBIC 100 SF 1200 IP43 WBN WFL BK/BK | | | | |
|----|---|--|--|--|--|
| | Description: | | | | |
| | | | | | |
| | | | | | |
| | | | | | |
| | | | | | |
| | | | | | |
| | Finish: Matte black RAL 9011 | | | | |
| | | | | | |
| | | | | | |
| | | | | | |
| | | | | | |
| | TECHNICAL SPECIFICATIONS: | | | | |
| | | | | | |
| | R9 : 91 | | | | |
| | | | | | |
| | | | | | |
| | | | | | |
| | | | | | |
| | | | | | |
| | | | | | |
| | IP 43 | | | | |
| | | | | | |
| | EPD | | | | |
| | | | | | |
| | | | | | |
| | CUSTOM MADE OPTIONS: | | | | |
| | | | | | |

KOMBIC 100 SURFACE




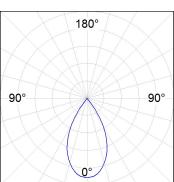
K11SF1540WFWB4NBB

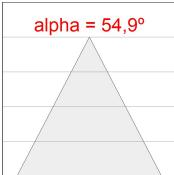
KOMBIC 100 SF 1200 IP43 WBN WFL BK/BK

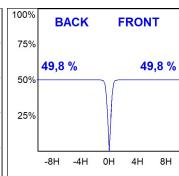
PHOTOMETRIC DATA:

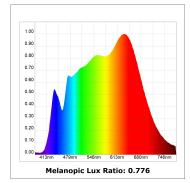
K11SF1540WFWB4NBB η = 100% Imax = 1368 cd/klm UTE:

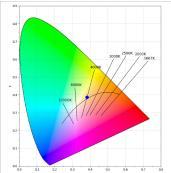


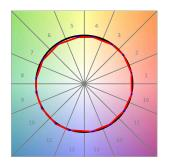


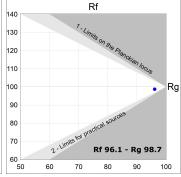












KOMBIC 100 SURFACE



ACCESORIES:

Suspension



Product code:

K11SUADLATBK

Description: Product code:

KOMBIC 100 SF ADAPT. LATERAL CABLE BK

Product code:K11SUADLATWH

Description:

KOMBIC 100 SF ADAPT. LATERAL CABLE WH