KOMBIC 100 SURFACE



V44	CE	1540W		ID A	DIAMA
\mathbf{r}	эг	13401	<i>1</i> – vv	104	-D 8 8 8 1

Description	:				
Finish: Ma	atte white RAL 9010				
TECHNICAL	SPECIFICATIONS	i:			
			R9 :	91	
IP 43					
43					
IP 43					
43					
43					

KOMBIC 100 SURFACE



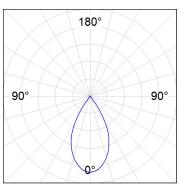
K11SF1540WFWB4DWW

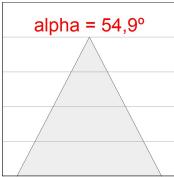
KOMBIC 100 SF 1200 IP43 WBN WFL DA WH/WH

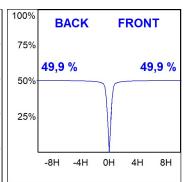
PHOTOMETRIC DATA:

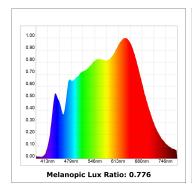
K11SF1540WFWB4DWW η = 100% Imax = 1311 cd/klm UTE: 1,00A

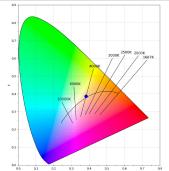
CIE: 95 98 99 100 100

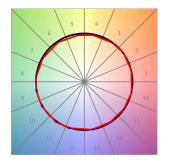


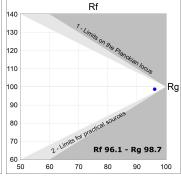












KOMBIC 100 SURFACE



ACCESORIES:

Suspension



Product code:

K11SUADLATBK

Description: Product code:

KOMBIC 100 SF ADAPT. LATERAL CABLE BK

Product code:K11SUADLATWH

Description:

KOMBIC 100 SF ADAPT. LATERAL CABLE WH