KOMBIC 100 SURFACE



K11SF1

540WFWB3NBW -	KOMBIC 100 SF 1200 IP43 WBW WFL BK/WH
	Description:
	Finish: Matte black RAL 9011
	TECHNICAL SPECIFICATIONS:
	R9 : 86
	IP 43
	EPD
	CUSTOM MADE OPTIONS:
	(1-10V) (RAW) (PUSH) (TRIAC)

KOMBIC 100 SURFACE



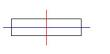
K11SF1540WFWB3NBW

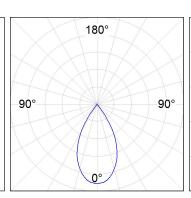
KOMBIC 100 SF 1200 IP43 WBW WFL BK/WH

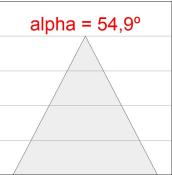
PHOTOMETRIC DATA:

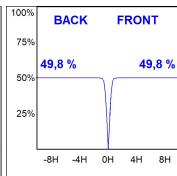
K11SF1540WFWB3NBW η = 100% Imax = 1368 cd/klm UTE:

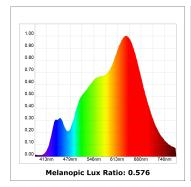
CIE: 99 100 100 100 100

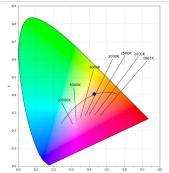


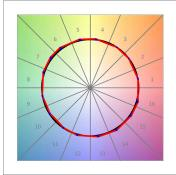


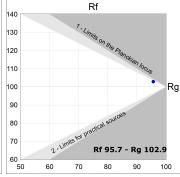












KOMBIC 100 SURFACE



ACCESORIES:

Suspension



Product code:

K11SUADLATBK

Description:

KOMBIC 100 SF ADAPT. LATERAL CABLE BK



Product code:

K11SUADLATWH

Description:

KOMBIC 100 SF ADAPT. LATERAL CABLE WH