### **KOMBIC 100 SURFACE**



K11SF1523RW927NMB

- KOMBIC 100 SF 1500 IP23 9VWW RF WFL M/B

Description:

Finish: metalized polycarbonate mate

Weight: 502 g

Installation: Surface

### **TECHNICAL SPECIFICATIONS:**

Light output: 1.264 lm °K: 2700 Plum: 14,1W CRI: 90 Efficacy: 89,6 lm/w R9: 58 Type: СОВ MacAdam: 3

**LED Lifetime:** 50.000 L80 B10 (Ta=25°C) **Power Supply:** 220-240V 50/60Hz

Power: 13W Gear: Electronic

Light output tolerance +/- 10%

EPD

### **KOMBIC 100 SURFACE**



K11SF1523RW927NMB

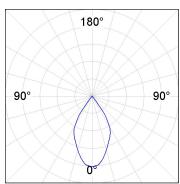
# **KOMBIC 100 SF 1500 IP23 9VWW RF WFL M/B**

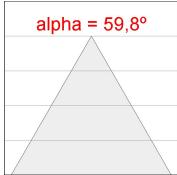
# **PHOTOMETRIC DATA:**

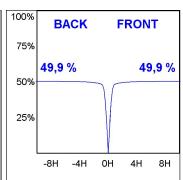
K11SF1523RW927NMB  $\eta$  = 100%

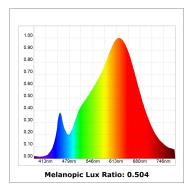
Imax = 1215 cd/klm UTE: 1,00A

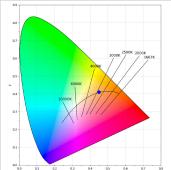
CIE: 94 97 99 100 100

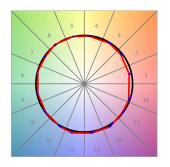


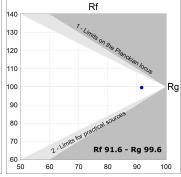












Data according to regulations 2019/2020/EU and 2019/2015/EU

### **KOMBIC 100 SURFACE**



ACCESORIES:

Suspension



Product code:

K11SUADLATBK

Description: Product code:

KOMBIC 100 SF ADAPT. LATERAL CABLE BK

**Product code:**K11SUADLATWH

Description:

KOMBIC 100 SF ADAPT. LATERAL CABLE WH