KOMBIC 100 SURFACE



K11SF1523RF940DBB

- KOMBIC 100 SF 1500 IP23 9NW RF FL DA B/B

Description:

Finish: Matte black RAL 9011

Weight: 712 g

Installation: Recessed

TECHNICAL SPECIFICATIONS:

 Light output:
 1.416 lm
 °K:
 4000

 Plum:
 13,9W
 CRI:
 90

 Efficacy:
 101,8 lm/w
 R9:
 65

 UGR:
 <19</td>
 MacAdam:
 3

 UGR:
 <19</th>
 MacAdam:
 3

 Type:
 COB
 Power Supply:
 220-240V 50/60Hz

LED Lifetime: 50.000 L80 B10 (Ta=25°C) Gear: Adjustable DALI

Power: 13W

Light output tolerance +/- 10%

EPD

Tel. +34937366800 Web www.lamp.es

KOMBIC 100 SURFACE



K11SF1523RF940DBB

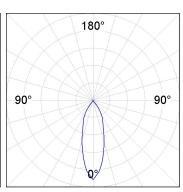
KOMBIC 100 SF 1500 IP23 9NW RF FL DA B/B


PHOTOMETRIC DATA:

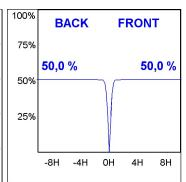
K11SF1523RF940DBB $\eta = 100\%$ Imax = 2279 cd/klm UTE:

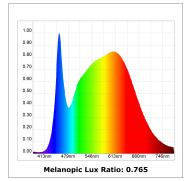
CIE: 100 100 100 100 100

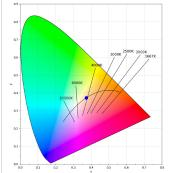


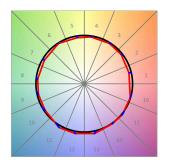


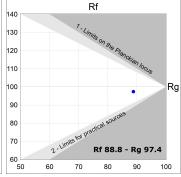












KOMBIC 100 SURFACE



ACCESORIES:

Suspension



Product code:

K11SUADLATBK

Description: Product code:

KOMBIC 100 SF ADAPT. LATERAL CABLE BK

Product code:K11SUADLATWH

Description:

KOMBIC 100 SF ADAPT. LATERAL CABLE WH