# **KOMBIC 100 SURFACE**



K11SF1523RF930NMB

- KOMBIC 100 SF 1500 IP23 9WW RF FL MA/BK

Description:

Finish: metalized polycarbonate mate

Weight: 502 g

Installation: Surface

# **TECHNICAL SPECIFICATIONS:**

 Light output:
 1.382 lm
 ⁰K :
 3000

 Plum:
 14,1W
 CRI :
 90

 Efficacy:
 98 lm/w
 MacAdam:
 3

**UGR:** <19 **Power Supply:** 220-240V 50/60Hz

Gear:

Electronic

Type: COB

**LED Lifetime:** 50.000 L80 B10 (Ta=25°C)

Power: 13W

Light output tolerance +/- 10%

EPD

Tel. +34937366800 Web www.lamp.es

# **KOMBIC 100 SURFACE**



K11SF1523RF930NMB

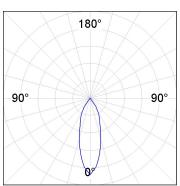
# KOMBIC 100 SF 1500 IP23 9WW RF FL MA/BK


### **PHOTOMETRIC DATA:**

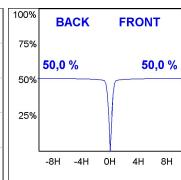
K11SF1523RF930NMB  $\eta = 100\%$ Imax = 2200 cd/klm UTE:

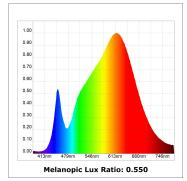
CIE: 98 99 100 100 100

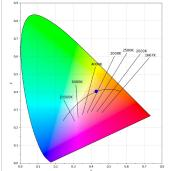


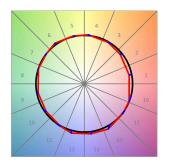


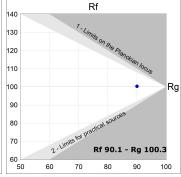












# **KOMBIC 100 SURFACE**



ACCESORIES:

Suspension



Product code:

K11SUADLATBK

Description: Product code:

KOMBIC 100 SF ADAPT. LATERAL CABLE BK

**Product code:**K11SUADLATWH

Description:

KOMBIC 100 SF ADAPT. LATERAL CABLE WH