# **KOMBIC 100 SURFACE**



K11SF1523RF930DMW

- KOMBIC 100 SF 1500 IP23 9WW RF FL DA M/W

Description:

Finish: metalized polycarbonate mate

Weight: 712 g

Installation: Recessed

# **TECHNICAL SPECIFICATIONS:**

 Light output:
 1.382 lm
 ⁰K :
 3000

 Plum:
 13,9W
 CRI :
 90

 Efficacy:
 99,4 lm/w
 MacAdam:
 3

 UGR:
 <19</th>
 Power Supply:
 220-240V 50/60Hz

 Type:
 COB
 Gear:
 Adjustable DALI

**LED Lifetime:** 50.000 L80 B10 (Ta=25°C)

Power: 13W

Light output tolerance +/- 10%



# **KOMBIC 100 SURFACE**



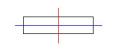
K11SF1523RF930DMW

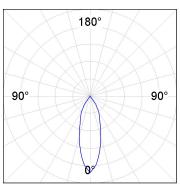
# **KOMBIC 100 SF 1500 IP23 9WW RF FL DA M/W**

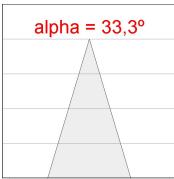
### **PHOTOMETRIC DATA:**

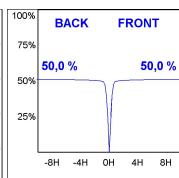
$$\label{eq:continuity} \begin{split} \text{K11SF1523RF930DMW} \\ \eta &= 100\% \\ \text{Imax} &= 2200 \text{ cd/klm} \\ \text{UTE:} \end{split}$$

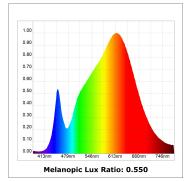
CIE: 98 99 100 100 100

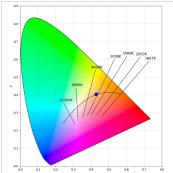


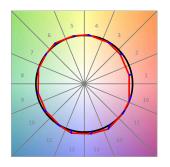


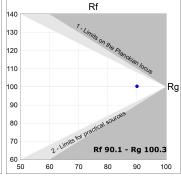












Data according to regulations 2019/2020/EU and 2019/2015/EU

# **KOMBIC 100 SURFACE**



ACCESORIES:

Suspension



Product code:

K11SUADLATBK

Description: Product code:

KOMBIC 100 SF ADAPT. LATERAL CABLE BK

**Product code:**K11SUADLATWH

Description:

KOMBIC 100 SF ADAPT. LATERAL CABLE WH