# **KOMBIC 100 SURFACE**



K11SF1523RF927NBW

- KOMBIC 100 SF 1500 IP23 9VWW RF FL BK/WH

**Description:** 

Finish: Matte black RAL 9011

Weight: 502 g

Installation: Surface

# **TECHNICAL SPECIFICATIONS:**

Light output: 1.273 lm °K: 2700 Plum: 14,1W CRI: 90 Efficacy: 90,2 lm/w R9: 58 UGR: <19 MacAdam: 3

Type: COB Power Supply: 220-240V 50/60Hz

LED Lifetime: 50.000 L80 B10 (Ta=25°C) Gear: Electronic

Power: 13W

Light output tolerance +/- 10%

EPD

Tel. +34937366800 Web www.lamp.es

# **KOMBIC 100 SURFACE**



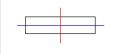
K11SF1523RF927NBW

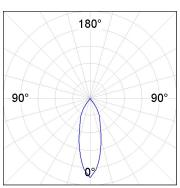
# KOMBIC 100 SF 1500 IP23 9VWW RF FL BK/WH


### **PHOTOMETRIC DATA:**

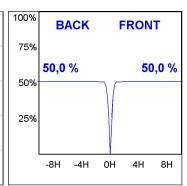
K11SF1523RF927NBW  $\eta$  = 100% lmax = 2279 cd/klm UTE:

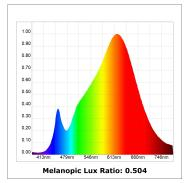
CIE: 100 100 100 100 100

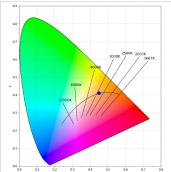


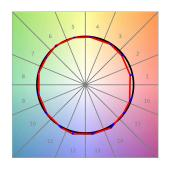


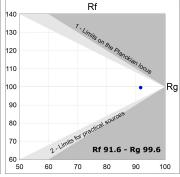












# **KOMBIC 100 SURFACE**



ACCESORIES:

Suspension



Product code:

K11SUADLATBK

Description: Product code:

KOMBIC 100 SF ADAPT. LATERAL CABLE BK

**Product code:**K11SUADLATWH

Description:

KOMBIC 100 SF ADAPT. LATERAL CABLE WH