KOMBIC 100 DOWNLIGHT



K11RD2523RW830DBW

- KOMBIC 100 RD 2500 IP23 WW RF WFL DA B/W

Description:

Finish: Matte black RAL 9011

Weight: 442 g

Installation: Recessed

TECHNICAL SPECIFICATIONS:

 Light output:
 1.908 lm
 % :
 3000

 Plum:
 20,3W
 CRI :
 80

 Efficacy:
 93,9 lm/w
 MacAdam:
 3

 Type:
 COB
 Power Supply:
 220-240V 50/60Hz

 LED Lifetime:
 50.000 L80 B10 (Ta=25°C)
 Gear:
 Adjustable DALI

Power: 19W

Light output tolerance +/- 10%

EPD

Tel. +34937366800 Web www.lamp.es

KOMBIC 100 DOWNLIGHT

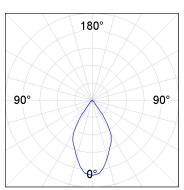


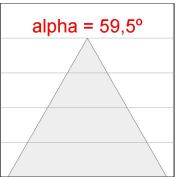
K11RD2523RW830DBW

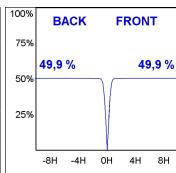
KOMBIC 100 RD 2500 IP23 WW RF WFL DA B/W

PHOTOMETRIC DATA:

K11RD2523RW830DBW η = 100% Imax = 1293 cd/klm UTE: CIE: 99 100 100 100 100







Data according to regulations 2019/2020/EU and 2019/2015/EU