# Worktitude for light

## HS2SF30MF840NW



## HANCE G2 SUR 3000 NW MFL WH

## Description:

LAMP surface multidirectional spotlight HANCE G2 SUR 3000. Allowing 355° rotation and tilting up to 90°. Body made of die-cast aluminium for proper thermal management. Black polycarbonate injection moulded anti-glare ring. 25° middle flood reflector. LED COB, 4000K y CRI80. Electronic ON OFF control gear included.IP20, IK07 ratings.Insulation Class I. LED life time: 72.000 L80B10 (Ta=25°C). Available finishes: Textured white and textured black.



Finish: Texturised white RAL 9010

Installation: Surface

## **TECHNICAL SPECIFICATIONS:**

Light output: 3.549 lm °K: 4000 Plum: 28,3W CRI: 80 Efficacy: 125,4 lm/w R9: 64 UGR: <19 MacAdam: 3

Type: COB Power Supply: 220-240V 50/60Hz

LED Lifetime: 72.000 L80B10 (Ta=25°C) Gear: Electronic

Power: 25W

# Light output tolerance +/- 10%























# **CUSTOM MADE OPTIONS:**





















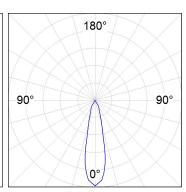


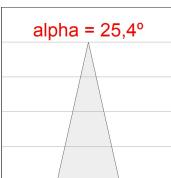
# HS2SF30MF840NW

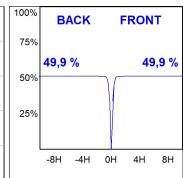
# HANCE G2 SUR 3000 NW MFL WH

## **PHOTOMETRIC DATA:**

$$\label{eq:eta-problem} \begin{split} & \text{HS2SF30MF840NW} \\ & \eta = 100\% \\ & \text{Imax} = 3926 \text{ cd/klm} \\ & \text{UTE:} \\ & \text{CIE:} \ 101 \ 100 \ 100 \ 100 \ 100 \end{split}$$







Data according to regulations 2019/2020/EU and 2019/2015/EU



ACCESORIES:

Optical



Product code:

Description:

HSSL50

HANCE 1000/2000 ACC. SOFT LENS