### **Product datasheet**

## FIL 70 TECH

### F71RE200MOTA830DW



### FIL 70 TECH ASYM REC 2M 3200 WW DA WH

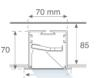
#### **Description:**

Finish:

Dimensions:

Recessed luminaire FIL 70 TECH ASYM REC 2M 3200 WW DA WH., LAMP brand. Made of satin white painted extruded aluminium with REDIL® OPTICS. Model for LED MID-POWER with warm white colour temperature and DALI electronic control gear included. Insulation class I. Environmental Product Declaration - EPD®available, according to UNE-EN ISO 9001:2015 and UNE-EN ISO 14001:2015.

Weight: 4.830 g



Installation: Recessed

Recessing measures: 2,012 x 78 x 85 mm

Matte white RAL 9010 s: 2.000 x 70 x 70 mm

### **TECHNICAL SPECIFICATIONS:**

Light output:	2.776 lm	⁰K :	3000
Plum:	26,8W	CRI :	80
Efficacy:	103,6 lm/w	MacAdam:	3
UGR:	<19	Power Supply:	220-240V 50/60Hz
Туре:	MID POWER LED	Gear:	Adjustable DALI
LED Lifetime:	50.000 L80 B10 (Ta=25°C)		
Power:	25W		

### Light output tolerance +/- 10%



### CUSTOM MADE OPTIONS:



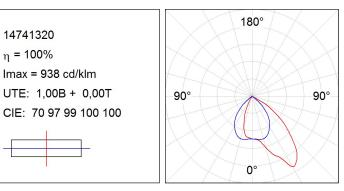
LAMP reserves the right to change the technical specifications of their products. These changes will allow the continual improvement of the products and will also ensure the conformity to current legal changes. Updated information is always available in our website www.lamp.es Worktitude for light

## FIL 70 TECH

F71RE200MOTA830DW

### FIL 70 TECH ASYM REC 2M 3200 WW DA WH







### Product datasheet

# FIL 70 TECH

# ACCESORIES :

### Assembly

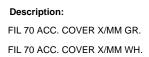


Product code: ELWRST





Product code: F7COSUX/MMG F7COSUX/MMW





Product code: F7JO Description: ACC. INTM JOINT



47.00.39.3 Product code: F7PRREX/MMG F7PRREX/MMW

Description: FIL 70 ACC. REC PROFILE X/MM GR. FIL 70 ACC. REC PROFILE X/MM WH.



Product code: F7REECG F7REECW



FIL 70 ACC. REC END COVER GR. FIL 70 ACC. REC END COVER WH.



Product code: F7TEREHCG F7TEREHCW

#### Description:

FIL 70 TECH ACC. REC 90° CORNER GR. FIL 70 TECH ACC. REC 90° CORNER WH.