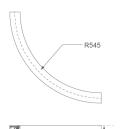
#### FIL45

## F41SFCC5MOOP830DG

## FIL45 CR CV SUR R545 1950 WW OP DA GR

# Description:

LAMP suspended or surface mounted structure FIL45 CORNER CURVE SUR R365. Manufactured from extruded recycled aluminum with a rate of 80%, with opal polycarbonate diffuser. Model for LED MID-POWER, colour temperature 3000K with CRI80 and DALI electronic gear included. IP43, except for suspended installation, which becomes IP20, IK07 ratings. Insulation Class I. Photobiological safety group 0. LED lifetime: 72.000h L80 B10. White, black and grey finishes available.



Finish: Gloss grey

Dimensions: 545 x 45 x 80 mm Weight: 2.400 g

Installation: Surface



## **TECHNICAL SPECIFICATIONS:**

Light output: 1.292 lm °K: 3000 Plum: 13,7W CRI: 80 Efficacy: 94,3 lm/w 3 MacAdam:

Type: MID POWER LED Power Supply: 220-240V 50/60Hz LED Lifetime: 72.000 L80 B10 (Ta=25°C) Gear: Adjustable DALI

12W Power:

# Light output tolerance +/- 10%



CLASE

































Data according to regulations 2019/2020/EU and 2019/2015/EU















# FIL45





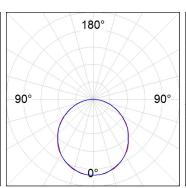
# **FIL45 CR CV SUR R545 1950 WW OP DA GR**

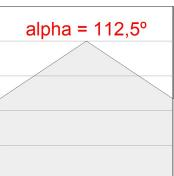
## **PHOTOMETRIC DATA:**

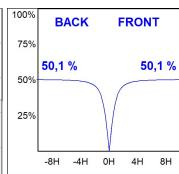
F41SFCC5MOOP830DG  $\eta$  = 100% lmax = 349 cd/klmUTE: 1,00E

CIE: 46 78 95 100 100









## **Product datasheet**

# FIL45



# ACCESORIES:

# **Assembly**



Product code:

F4SFCCECB



Description:

FIL45 CURVE ACC. SUR END COVER BK.

Product code:

F4SFCCECG

Description:

FIL45 CURVE ACC. SUR END COVER GR.



Product code:

Description:

F4SFCCECW FIL45 CURVE ACC. SUR END COVER WH.

# **ACCESORIES:**

## Suspension



F4SUCCWIDE1000G

Description:

FIL45 CURVE ACC. QUICK STEEL CABLE 1M NK



Product code:

Description: F4SUCCWIDE4000G

FIL45 CURVE ACC. QUICK STEEL CABLE 4M NK