FIL35



F31RE224MOOP840NW

- FIL35 REC 2240 5920 NW OPAL WH.

Description:

Finish: Matte white RAL 9010

76

Installation: Recessed

TECHNICAL SPECIFICATIONS:

 Light output:
 3.544 lm
 %:
 4000

 Plum:
 36W
 CRI:
 80

 Efficacy:
 98,4 lm/w
 MacAdam:
 3

Type: MID POWER LED Power Supply: 220-240V 50/60Hz

LED Lifetime: 70.000 L80 B10 (Ta=25°C) Gear: Electronic

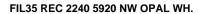
Power: 32W

Light output tolerance +/- 10%

EPD

FIL35





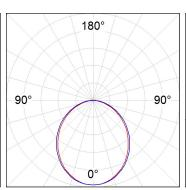



PHOTOMETRIC DATA:

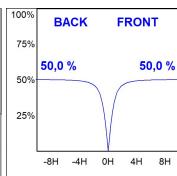
F31RE224MOOP840NW η = 100% Imax = 389 cd/klm UTE: 1,00E

CIE: 49 80 97 100 100









Product datasheet

FIL35



ACCESORIES:

Assembly



Product code:

F3COX/MMB

Description:

FIL 35 ACC. COVER X/MM BK.

Product code:

F3COX/MMG

Description:

FIL 35 ACC. COVER X/MM GR.



Product code: F3COX/MMW Description:

FIL 35 ACC. COVER X/MM WH.