FIL35



F31RE196MOOP840NW

- FIL35 REC 1960 5180 NW OPAL WH.

Description:



Finish: Matte white RAL 9010

Installation: Recessed

TECHNICAL SPECIFICATIONS:

 Light output:
 3.101 lm
 %:
 4000

 Plum:
 28W
 CRI:
 80

 Efficacy:
 110,8 lm/w
 MacAdam:
 3

Type: MID POWER LED Power Supply: 220-240V 50/60Hz

Electronic

LED Lifetime: 70.000 L80 B10 (Ta=25°C) **Gear:**

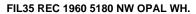
Power: 25W

Light output tolerance +/- 10%



FIL35



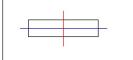


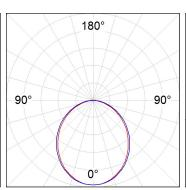



PHOTOMETRIC DATA:

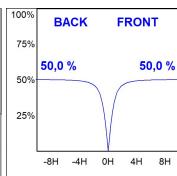
 $F31RE196MOOP840NW \\ \eta = 100\% \\ Imax = 389 \ cd/klm \\ UTE: \ 1,00E$

CIE: 49 80 97 100 100









Product datasheet

FIL35



ACCESORIES:

Assembly



Product code:

F3COX/MMB

Description:

FIL 35 ACC. COVER X/MM BK.

Product code:

Description: F3COX/MMG

FIL 35 ACC. COVER X/MM GR.



Product code:

Description:

F3COX/MMW FIL 35 ACC. COVER X/MM WH.