## **Product datasheet**

## FIL35



## F31RE168MOOC840NW



## - FIL35 REC 1680 4440 NW OP COMF WH.

#### Description:



Finish: Matte white RAL 9010

Installation: Recessed

## **TECHNICAL SPECIFICATIONS:**

 Light output:
 2.445 lm
 %:
 4000

 Plum:
 25,2W
 CRI:
 80

 Efficacy:
 97 lm/w
 MacAdam:
 3

Power Supply:

Gear:

220-240V 50/60Hz

Electronic

**UGR**: <19

Type: MID POWER LED

**LED Lifetime:** 70.000 L80 B10 (Ta=25°C)

Power: 22W

Light output tolerance +/- 10%



## FIL35

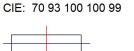


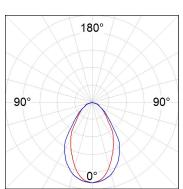


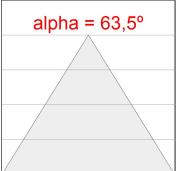


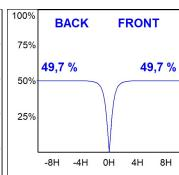
#### **PHOTOMETRIC DATA:**

F31RE168MOOC840NW η = 99% Imax = 693 cd/klm UTE: 0,99C









## **Product datasheet**

## FIL35



# ACCESORIES:

# **Assembly**



Product code:

F3COX/MMB

Description:

FIL 35 ACC. COVER X/MM BK.

Product code:

Description: F3COX/MMG

FIL 35 ACC. COVER X/MM GR.



Product code:

Description:

F3COX/MMW FIL 35 ACC. COVER X/MM WH.