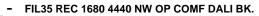
Product datasheet

FIL35



F31RE168MOOC840DB





Description:



Finish: Matte black RAL 9011

Installation: Recessed

TECHNICAL SPECIFICATIONS:

 Light output:
 2.445 lm
 %:
 4000

 Plum:
 25,2W
 CRI:
 80

 Efficacy:
 97 lm/w
 MacAdam:
 3

Power Supply:

Gear:

220-240V 50/60Hz

Adjustable DALI

UGR: <19

Type: MID POWER LED

LED Lifetime: 70.000 L80 B10 (Ta=25°C)

Power: 22W

Light output tolerance +/- 10%

EPD

FIL35

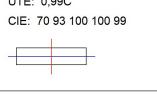


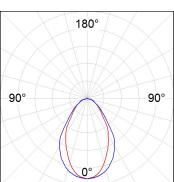


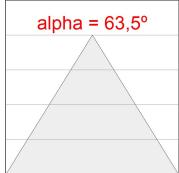
FIL35 REC 1680 4440 NW OP COMF DALI BK.

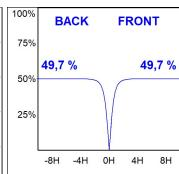
PHOTOMETRIC DATA:

F31RE168MOOC840DB η = 99% lmax = 693 cd/klm UTE: 0,99C









Product datasheet

FIL35



ACCESORIES:

Assembly



Product code:

F3COX/MMB

Description:

FIL 35 ACC. COVER X/MM BK.

Product code:

F3COX/MMG

Description:

FIL 35 ACC. COVER X/MM GR.



Product code: F3COX/MMW Description:

FIL 35 ACC. COVER X/MM WH.